CONNECTED ACCESS PORTAL, 2-DOOR CONTROLLER CAP2D

SECTION 28 13 00

KEY FEATURES

UNIT INTERFACE CAPABILITIES PIN/card/transmitter/RFID tag

SCHEDULING CAPABILITIES

RADIO RECEIVER

Optional

SPECIFICATIONS

DATA CONNECTIVITYCellular/wired high-speed internet/DSL

VOICE COMMUNICATION None

POWER SUPPLY 12VDC Transformer (not included in carton)

PROGRAMMING (DATABASE MANAGEMENT) Cloud (myQ® Business™)

REALTIME EVENT MONITORING (EMAIL NOTIFICATIONS)

Yes

SOFTWARE myQ Business™
WIEGAND INPUT DATA FORMAT 26 and 30 Bit
LOCAL USER CAPACITY 25.000

EVENT HISTORY 8,000
MAX NUMBER OF GATES/DOORS OF CONTROL (EACH) 2

WIEGAND INPUT 2

RELAY OUTPUT 4 (2 primary, 2 auxilliary)

MOUNTING OPTIONS Surface (fits on standard single gang box)

OPERATING TEMPERATURE -31°F to 150°F (-35°C to 66°C)

CAMERA READY No
ANTI-TAMPER ALARM Yes
WARRANTY 2 years

CONSTRUCTION

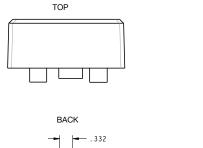
ENCLOSURE MATERIAL Polycarbonate

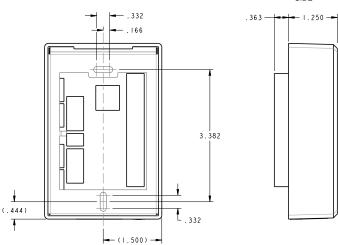


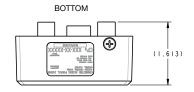
CONNECTED ACCESS PORTAL, 2-DOOR CONTROLLER CAP2D

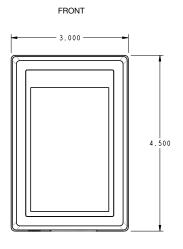
SECTION 28 13 00

DIMENSIONS









RANGE

CAP2D Feature	Wired	Wire type	Range
Power 120VAC to 12VDC (from outlet to controller)	Х	2 wire (14 AWG) 2 wire (16 AWG) 2 wire (18 AWG)	Up to 300 ft. Up to 200 ft. Up to 100 ft.
PoE (Power of Internet) - 48VDC	х	CAT5 or CAT6	Up to 328 ft.
Wiegand accessory wiring	Х	7 wire (18-22 AWG)	Up to 500 ft.
Relay output wiring	Х	2 wire (18-24 AWG)	Up to 2500 ft.
Exit Request (REX)	х	2 wire (18-24 AWG)	Up to 500 ft.
Supervised input	Х	2 wire (18-24 AWG)	Up to 500 ft.
RJ-45 Internet	х	CAT5 or CAT6	Up to 328 ft.

